



## SOMERFIELD TOWNHOMES SALES OFFICE


Cnr of Westwood Boulevard and Perry Road Keysborough VIC 3173


1300 362 459 info@somerfieldtownhomes.com.au

somerfield.com.au

## INTRAPAC

Images in this document are intended to be a visual aid only and do not necessarily depict the actual development. Brencorp Keysborough Pty Ltd makes no warranty or representation as to the accuracy or sufficiency of any description, images or statements contained in this document and accepts no liability for any loss that may be suffered by any person who relies either wholly or in part upon the information presented. All information provided is indicative only and subject to change without notice including changes that may be required to gain authority approvals. Nominated items may be substituted without notice with a similar product at the discretion of Brencorp Keysborough Pty Ltd. Title dimensions and boundaries are subject to registration of the final plan of subdivision. Any dimensions and areas shown in this document are indicative only. Any noted internal room dimensions are measured to the structural surface behind any plasterboard and other wall finish and building areas are generally measured to the external face of external walls and to the centerline of shared walls.





Masterplan

Welcome to Somerfield – Wonderfully positioned in Melbourne's southeast, Somerfield is a prestigious and vibrant new neighbourhood close to the beach and just 25 minutes to the CBD<sup>\*</sup> via Eastlink. It's one of the best places to live in Melbourne, Somerfield is a neighbourhood at the heart of everything.

Centrally located. It's just 8 minutes to the beach and 25 minutes to the city via Eastlink, a mere 3 minutes away? Nestled amongst established suburbs, Somerfield has easy access to primary and secondary schools, child and health care services, sports facilities, gyms, golf clubs, tennis courts, transport, cafés, restaurants and shopping.

Award winning landscape. Somerfield is set in a stunning environment with tree-lined boulevards and secluded streets. And almost 20% of the land is dedicated to open space, so every home is within 400 metres of parkland or wetland.

Activity and Community. Enjoy a stroll along the many pathways, or catch up with friends and have a barbeque while the kids play. There's a pirate playground, basketball and soccer court, bike trails, and swimming at the nearby beach.

Somerfield Townhomes. Low maintenance, energy efficient, luxury townhomes. Step inside to open light filled spaces and living areas, luxury bathrooms and designer kitchens.

Take a look at the overview map at right, and start planning your new home and life today.

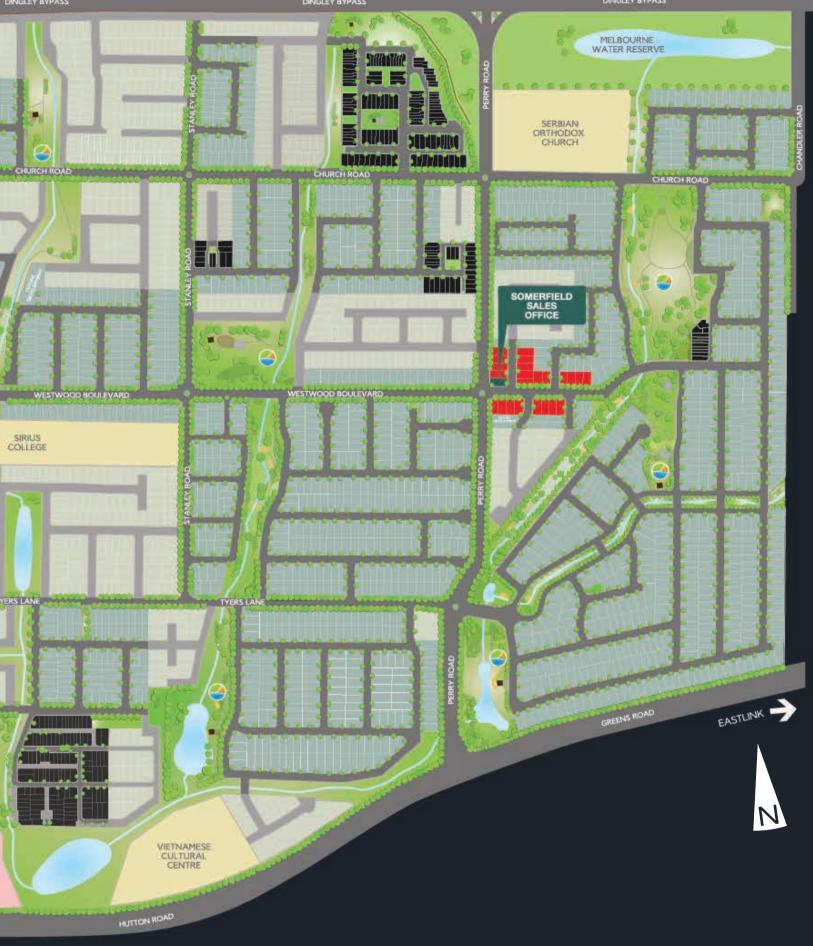
## IFGEND

 $\langle \rangle$ 

- SOMERFIELD TOWNHOMES
- SOMERFIELD RESIDENTIAL
- EXISTING USE (MAINLY RESIDENTIAL)
- OPEN SPACE
- WETLANDS AND WATERWAYS
- PARK, PLAYGROUND AND RECREATION AREAS
- PROPOSED SCHOOL
- PROPOSED SHOPPING CENTRE
- SALES OFFICE
- DISPLAY VILLAGE

\* Approx. drive times

## Gen inspiring environment



PROPOSED

PROPOSED SHOPPING CENTRE